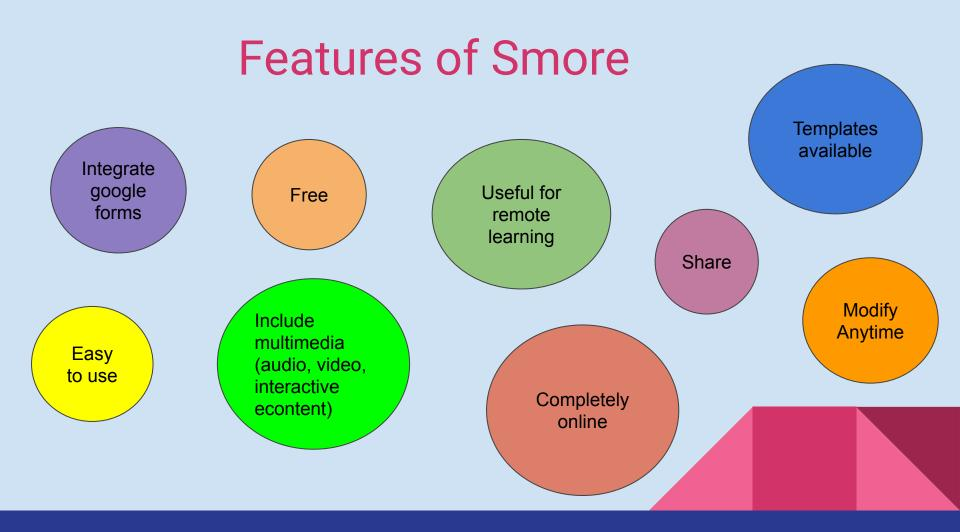
## Create Learning eResources using Smore

Surbhi
ICT Consultant
DICT&TD
CIET-NCERT

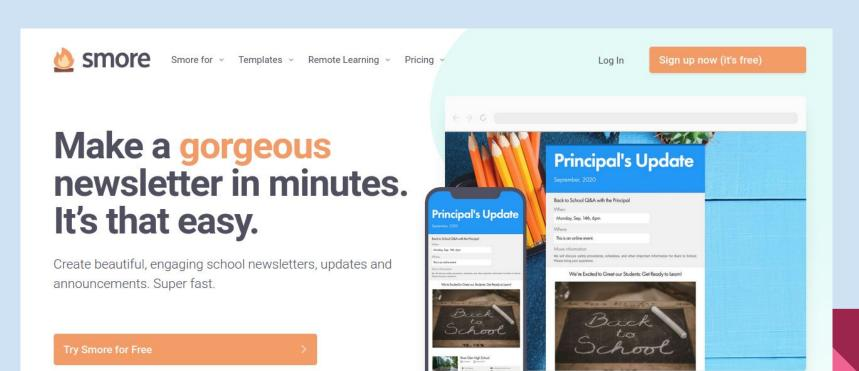
#### What is Smore?



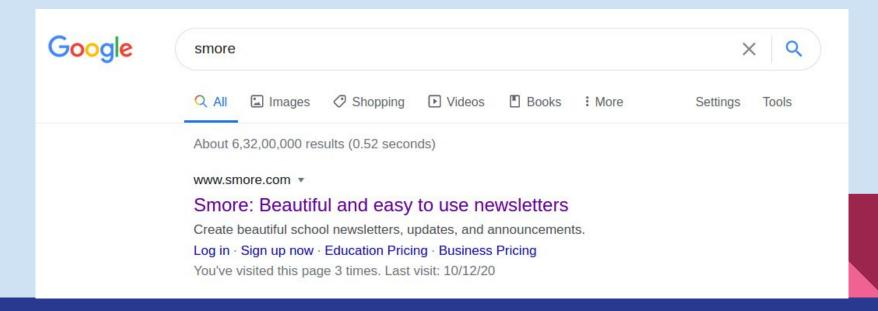
- An online tool to create beautiful school newsletters and engaging updates and announcements.
- Can be used to create digital lesson plans by teachers for remote learning.



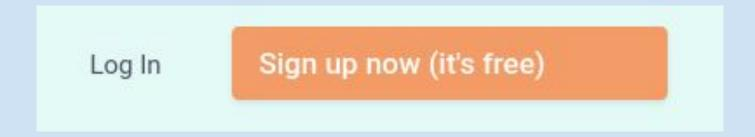
### How to use Smore?



Open browser and search 'smore'.
 Or go to the website:
 <a href="https://www.smore.com/">https://www.smore.com/</a>

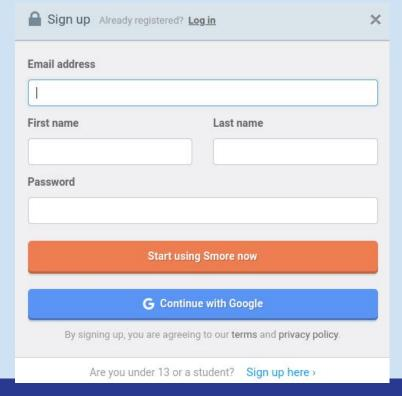


2. Click on "Sign up now", if using it for the first time.

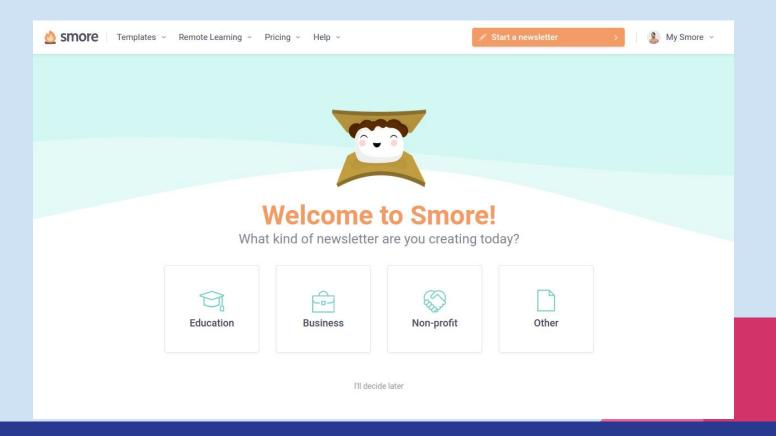


3. A separate Smore account can be created or any existing google account can also be used to

sign in.



#### 4. Select "Education".



# 5. Scroll down and click on "Start your first newsletter".

#### It's that easy

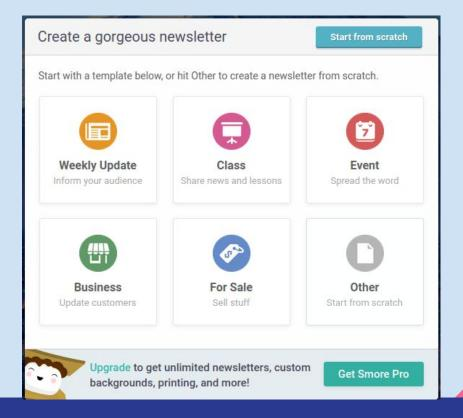
It takes just minutes to create, send, and analyze a Smore newsletter. Heck, you're almost a newsletter rockstar already.

Should we get this show started?

Start your first newslette



6. Select a template, eg. "Class" from the options given. You can also create one from the scratch.



7. Now, let's get started with creating an e-resource for our class! <a href="https://www.smore.com/">https://www.smore.com/</a>

# Thank you!